



Document:	CARMENES-MIX008	CARMENES-MIX008					
Short title:	Manuals Instrument observ.	ing manual					
Issue number:	3.1						
Issue date:	09 Oct 2017						
No. of pages:	26						
	Name	Centre	Date				
Prepared:	J. A. Caballero	САВ	09 Oct 2017				
Revised:	M. Azzaro S. Pedraz	CAHA CAHA	dd Mmm 2017				
Approved:							
Authorized:							



		Docu	ment change record
Issue	Date	Section / page / paragraph	Change description
3.0, 3.1	07 Oct 2017	All	Same content as in version 2.4 in FDR template with ICS snapshots obtained in June 2017, with new introduction and numerous updates
2.4	21 Mar 2016	All	Versions 2.0 to 2.4 prepared by J. A. Caballero and used for over a year at CAHA. Based on a version 1.0 prepared by E. W. Guenther (TLS), itself inspired by a beta version by J. A. Caballero (CAB, LSW). Version 2.4 contained comments by S. V. Jeffers (IAG), A. Guijarro (CAHA) and F. Bauer (IAG)

Table of Contents



Index of Figures

Index of Tables



1 Introduction

1.1 Purpose

This document is a public manual for observing with CARMENES at the 3.5 m Calar Alto telescope in late 2017 and early 2018. Since the March 2016 equinox, the CAHA Astronomy Department takes the responsibility of performing all CARMENES observations in service mode, or of supervising visitor-mode open-time observations. For that reason, the manual is especially prepared for the CAHA Technical Astronomers during Guaranteed Time Observations (GTO), but it can also be used as a guideline for principal investigators for them to prepare open time proposals. The document needs to be completed and updated with new changes and improvements in the Instrument Control System.

1.2 Abbreviations and acronyms

Abbreviation	Definition
САВ	Centro de Astrobiología
САНА	Centro Astronómico Hispano Alemán
CARMENES	Calar Alto high-Resolution search for M dwarfs with Exoearths with Near-infrared and optical Echelle Spectrographs
CDA	CARMENES Data Archive
GUI	Graphical User Interface
GTO	Guaranteed Time Observations
ICS	Instrument Control System

1.3 Reference documents

Document	Short title
CARMENES-MIX002	A&G: Acquisition and guiding system manual
CARMENES-MIX003	FE: Front-end user manual
CARMENES-MIX004	VIS SW: VIS channel software manual
CARMENES-MIX005	VIS EM: VIS channel exposure-meter manual
2016SPIE.9908E12Q	CARMENES: an overview six months after first light



	(Quirrenbach et al. 2016)
2016SPIE.9913E34C	CARMENES: instrument control software suite (Colomé et al.
	2016)
2016SPIE.9910E0EC	CARMENES: data flow (Caballero et al. 2016)
2014SPIE.9147E1FQ	CARMENES instrument overview (Quirrenbach et al. 2014)

1.4 Instrument overview

CARMENES (Calar Alto high-Resolution search for M dwarfs with Exoearths with Nearinfrared and optical Echelle Spectrographs) is a next-generation radial-velocity instrument built for the 3.5m telescope at the Calar Alto Observatory by a consortium of eleven Spanish and German institutions. The scientific goal of the project is conducting a 600night exoplanet survey targeting about 300 M dwarfs with the completed instrument. The CARMENES instrument consists of two separate echelle spectrographs covering the wavelength range from 0.52 to 1.71 μ m at a spectral resolution of R > 80,000, fed by fibers from the Cassegrain focus of the telescope. The spectrographs are housed in vacuum tanks providing the temperature-stabilized environments necessary to enable a 1 m/s radial velocity precision employing a simultaneous calibration with an emission-line lamp or with a Fabry-Pérot etalon. For mid-M to late-M spectral types, the wavelength range around 1.0 μ m (Y band) is the most important wavelength region for radial velocity work. Therefore, the efficiency of CARMENES has been optimized in this range.

The CARMENES instrument consists of two spectrographs, one equipped with a 4k x 4k pixel CCD for the range $0.52-0.96 \mu m$ (dubbed VIS), and one with two 2k x 2k pixel HgCdTe detectors for the range from $0.96-1.71 \mu m$ (NIR). Each spectrograph is coupled to the 3.5 m telescope with two optical fibers, one for the target, and one for calibration light. The front end contains a dichroic beam splitter and an atmospheric dispersion corrector, to feed the light into the fibers leading to the spectrographs. Guiding is performed with a separate camera; on-axis as well as off-axis guiding modes are implemented. Fibers with octagonal cross-section are employed to ensure good stability of the output in the presence of residual guiding errors. The fibers are continually actuated to reduce modal noise. The spectrographs are mounted on benches inside vacuum tanks located in the coudé laboratory of the 3.5 m dome. Each vacuum tank is equipped with a temperature stabilization system capable of keeping the temperature constant to within 0.010 K over 24 hours. The visible-light VIS spectrograph is operated near room temperature, while the near-infrared NIR spectrograph is cooled to ~140 K.

1.5 A typical night

A typical working day/night is as follows:

- Waking up, shower, breakfast, weather forecast...
- Read emails and potential comments by the CARMENES data analysis team in inbox or *redmine.ice.csic.es* wiki "Science survey".
- Go to the 3.5 m SOR (Sala de Observación Remota) in the laboratory building.



- Depending on the season, start the system and launch NIR and VIS "start-of-night automatic calibration runs" before or after dinner. The closer the runs to the actual start of observations, the better.
- Go to the hotel to take a delicious dinner (remember to fill the list with your name in following nights).
- Open the dome after the sunset when the temperature outside the dome is equal or lower than inside (but see Section ...).
- When the sky is dark enough, observe a couple of telluric standard stars regardless of the type of night; the Technical Astronomer can use the GTO scheduler.
- If the type of night is GTO, the scheduler will plan to observe only GTO targets (Section ...). If the type is open time, follow the instructions by the Astronomy Department Head.
- Regardless of the type, *if needed*, after about 30 min of regular observation, make a FocusRun (Section ...).
- Go on observing GTO stars or your open-time targets.
- At the end of night, after closing the dome, launch "end-of-night automatic calibration runs", and fill the CAHA end-of-night report.

At any time, the CAHA Technical Astronomer must fill the redmine.ice.csic.es wiki "Science survey" of the corresponding night. Please, be as comprehensive as possible.



2 Manual

Text in red may be deprecated and need to be verified and/or updated periodically. Text in blue is planned already to be modified accordingly to new versions of the ICS.

2.1 System start

Everyday start the system as soon as possible. Make sure that you can actually use CARMENES! (some cryostat may be warming up).

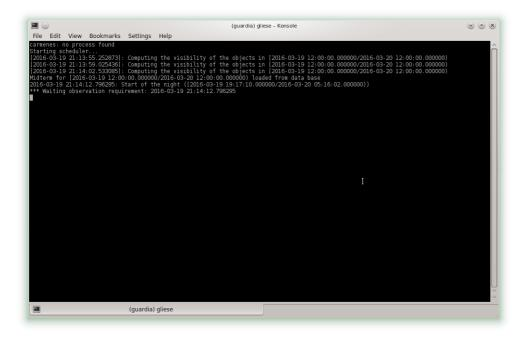
In the ICS GUI **luyten** computer:



• Click on *start Scheduler.desktop* logo (a black-background konsole opens; it seems that it does nothing – just proceed with the next step)



Document: MIX008 Issue number: 3.1 Issue date: 09 Oct 2017 Page: 8 of 26



• Click on *start ICS2 jahreiss.desktop* logo (another black-background konsole opens; if it does nothing, something is wrong...)

	\sim							(guardia) jahreiss – Konsole	 Second second sec
le	Edit	View	Bookm	arks	Settings	Help			
								400000;143.290000;141.390000;138.160000;136.420000;129.030000;141.310	
								22100; 272.649597; 96.630646; 431.280000; 63.888000; 0.048000; 0.000000; 0.0	
				000;0.	000000;	0.000000;0.00	0000;0.0	000000;0.000000;13.200000;53.200000;0.000000;1.000000;0.000000;78.800	200;30.600000
. 40	90000;0	0.00000							
01 e	S-Mar-S	0.02.1	5,56 01	247611	TIKILin	fol(DV1, Sub	vetomTox	<pre>ct::process read: specific command</pre>	
ne	5-Mar-2	21 02:1	5:56.91	35261	linfol	[RX->custom r	eadl: to	nid	
						[RX->custom r			
						[RX->custom r			
								pcessDataNIR):	
16	6-Mar-2	21 02:1	5:57.11	1010][VIS][in	fo][execute]	Begin	: 2016-03-21 01:05:39.576771 < 2016-03-21 01:05:39.000000	
								135275 of 222046 (116.697 of 150)	
	5-Mar-2	21 02:1	5:57.11	1115][VIS][in	fo][execute]	End:	2016-03-21 01:25:39.576771 < 2016-03-21 01:25:39.576771 < 2001-01-0	1 12:00:00.00
)					urel G	fo][execute]:			
								: 2016-03-21 01:05:36.696777 < 2016-03-21 01:05:37.000000	
116	5-Mar.7	21 02.1	5.57 10	38701	NTR] [in	follevecutel	Elux.	46251 of 146110 (78.2121 of 150)	
						follexecutel:			1 12:00:00.00
)									
016	5-Mar-2	21 02:1	5:57.19	3953][NIR][in	fo][execute]:	F(t):	true true	
916	5-Mar-2	21 02:1	5:57.42	6650][VIS][in	fo][RX]: 30;1	45852295	57;589219;ExpM;1458522957;143;1.000000	
91 e	5-Mar-2	02.1	5.57 42	67381	VISILin	fol[RX1 · Subs	vstemTex	<pre><t::process command<="" pre="" read:="" specific=""></t::process></pre>	
916	5-Mar-2	21 02:1	5:57.42	68081	linfol	[RX->VIS::cus	tom read]: 2016-03-21 01:15:57.000000 143 1	
016	5-Mar-2	21 02:1	5:57.42	6851][VIS][in	fo][RX->VIS::	custom r	read->computeFlux]: 2016-03-21 01:15:57.000000,143)	
016	5-Mar-2	21 02:1	5:57.47	7494][NIR][in	fo][processCo	mmand]:	flux 28	
								processCustomCommand->receivedFlux]: 1458522957, 58)	
								processCustomCommand->receivedFlux->computeFlux]: 2016-03-21 01:15:57	.000000,58)
								2016-03-21 01:05:39.576771 < 2016-03-21 01:05:39.000000	
								135394 of 222046 (116.749 of 150) 2016-03-21 01:25:39.576771 < 2016-03-21 01:25:39.576771 < 2001-01-0	1 12.00.00 00
)	9- Mai - 2	21 02:1	3:30.11	110/11	AT21(TU	lolleyecutel:	End:	2010-03-21 01:23:39.3/0//1 < 2010-03-21 01:23:39.3/0//1 < 2001-01-0.	12:00:00.00
	5-Mar-2	21 02:1	5:58.11	121010	VTS1[in	fo][execute]:	E(+):	true true	
								2016-03-21 01:05:36.696777 < 2016-03-21 01:05:37.000000	
								46299.4 of 146110 (78.2629 of 150)	
	6-Mar-2	21 02:1	5:58.19	3875] [NIR][in	fo][execute]:	End :	2016-03-21 01:25:36.696777 < 2016-03-21 01:25:36.696777 < 2001-01-0	1 12:00:00.00
i 1 A	S.Mar.2	1 02-1	5.58 10	1 [0002	NTR1 (in	fo][execute]:	E(+).	true true	
	-nar-2	02.1	5100-13	590911	1121 (11)	io, (execute)			
1					(quardia) iahreiss			
2					gaaraia	, jan 0.55			

 Click on start GUI jahreiss.desktop logo (ignore start ICS and start GUI desktop buttons – they run on ICS One gliese computer instead of on ICS Two jahreiss computer)



• In the ICS GUI window, click on Connect (top left corner)

O Connect Disconnect	Carmene	s ICS - GUI		S S S File	Edit View Bookmarks Settings Help
Carmenes				snap-7 snap-8 snap-9 snap-9	/guifocus.png Iguitelescope.png Iguifrontend.png
ST 15:21:32 UT 21:54:15 Info Sci	ence Calibration Focus Configuration			snap-c snap-c	guirrontena.png strange_exp_nir_260316.png strange_exp_vis_260316.png esktop.png rror_ccd_power_160414.png
Garme Hibern	Observer Hermelo	IEECLabs	v0.5.2-21-g6c71c71	snap-c	strange_exp_vis_260316.png
Wake Up Sleep	Program PI gtoc	Common	v0.6-1-gb4c4ccf	snap-o snap-o	rror_ccd_power_160414.png
G Science Calibration	Program Num 100	ICS	v0.6-11-g9886b76	snap-e snapIC	rrorVIS.png Scal.png
ICS Tes				snap-i snap-i	cs_gui-acg.png cs_gui-carnenes_calibrations.png
				snap-i snap-i	rror c.cl piece_16014.png rord_S.ng S.al., png S.al., png S.al
Scheduler 🛛 🖸 🖸				snap-i snap-i	cs_gui-frontend.png cs_gui-interlocks.png
pe ALTERNATIVE				snap-1	cs_gui-nir.png cs_gui-scheduler_png
Telescope 💿 🖬 🖒				snap-i	cs_gui-telescope.png
ST 15:21:33 UT 21:54:16				snapIC	S.png
RA. 13 30 49.3 Dec. 10 17 13.0				guardi	a@luyten:~/Documents> cd/borrame/
Alt. 53.3 ° Az. 49.9 °				caball	a@luyten:~/borrame> ls ero_20170615_01.png _
FrontEnd					a@lüyten:~/borrame>
r in Sh opened					borrame : bash
5 A NIR A				fic co	mand
ADC2 19.8					
18.7 18.7 25.1 Hu 42.7 42.7				1	
A&G 🔗 🖨 🖒					
6/146 Gui 1					
Acq 1				.fic co	umand
fib.x 292.55 fib.y 526.6					
tel.x -0.1					
tel.y 0.0				fic co	mand
ccd.x -1.14					
ccd.y 0.0				0	cated RESPONSE (917)
● NIR 000 🐨 🖬 🖒					
ode Science Observing J13299+102				917	
UN3 UA1 UN1 TN1 UA2 UN2 TN2 FF				fic co	mand
ON O				l dupli	cated RESPONSE (923)
ee vis 0 e ⊟ C					
ode Science Observing II3299+102				923	
				.fic co 1000 55	3 1
629.00 mA 💿 🐻				15 21:	54:15.000000,553)
· · · · · · · · · · · · · · · · · · ·					
) ••• 📰 🖻 🔾 💥 💷 🖉 🖉 🚺 🖉	rrame : bash - Konsole 🛛 🖾 🗶 🛄 I	orrame : bash - Konsole 🛛 🔛 (g	uardia) gliese - Konsole <2> 🔚 (guardia) gliese - K	onsole 🔄 () gliese – Konsole	Carmenes ICS - GUI

• In the ICS GUI window, click on Wake up (first tab)

On the left side of the GUI there are eight tabs. For editing parameters, click on the symbol that looks like a keyboard (between the eye and the arrow). In general, there are four columns for every parameter: name, current value, possibilities/blank field and the "Set parameter" button. If you forget to click on "Set parameter", the parameter is not modified at all. Some important parameters are summarised on the left side of the GUI.

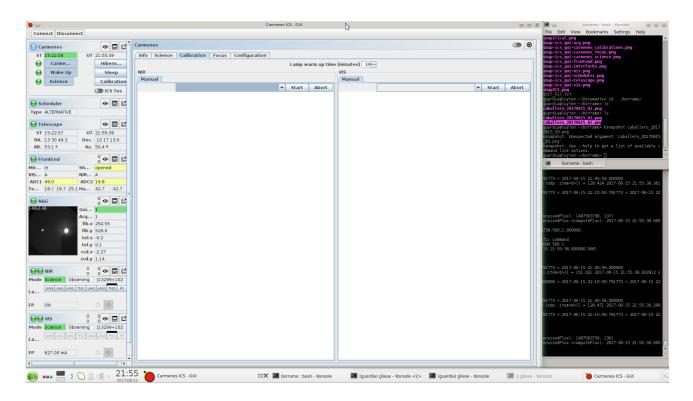
2.2 AutoCalRuns

At least two "automatic calibration runs" (AutoCalRuns) per channel must be taken during the day, one just before start of night observations ("start-of-night") and the other one just after end of observations ("end-of-night"). In certain cases, a third AutoCalRun might be taken in between, at around midnight ("mid-of-night"). AutoCalRuns should be taken preferably, but not compulsorily, with the telescope parked at zenith. For the mid-of-night and end-of-night AutoCalRuns, there is no need to take Bias/Dark or flat-field halogen lamps.

For making the *AutoCalRuns, both FrontEnd NIR and VIS fibre mirrors must be* **in A+B position** (= the two science and calibration fibres illuminated by the light from the CalUnits). AutoCalRuns scripts move automatically the two fibre mirrors to A+B at the beginning of the calibration sequence and, at the end, to A position (= the science



fibres illuminated by light from the sky, the calibration fibres illuminated by the light from the CalUnits). At the beginning of each AutoCalRun, the ICS turns on the right lamps in advance by around 8 min. The Fabry-Pérot lamps in VIS and NIR are **always** ON. Currently, the fiber **shakers** are always OFF.



In Carmenes > Calibration in the ICS GUI, the complete NIR and VIS AutoCalRuns can be executed just by clicking the respective buttons.

Target name	Exposure time [s]	Repetitions	CalUnit mirror	Fabry-Pérot shutter	Science filter	Calibration filter
Dark	3	5	(TN2)	Closed	Closed	Closed
HAL,OFF	8	1	<u>(FF)</u>	Closed	Open	Closed
OFF,HAL	8	1	<u>(FF)</u>	Closed	Closed	Open
HAL,HAL	8	3	<u>(FF)</u>	Closed	Open	Open
UNe,UNe	3	5	<u>(UN3)</u>	Closed	Open	Open
FP,FP	5	5	(TN2)	Open	Open	Open
FP,OFF	5	5	(TN2)	Open	Open	Closed
OFF,FP	5	5	(TN2)	Open	Closed	Open

TN2 is the CalUnit lamp arm parking position.



Although you should not need to do it, for setting a CalUnit mirror, click on the line above the lamps button and drag the marker to the desired position (and click on Set mirror).

2.3 Opening and closing

The CAHA Technical Astronomer is the person in charge of allowing to open and close the dome and telescope. *Ask him/her* **always** *before opening and closing it, especially if the weather conditions are not optimal.*

Both opening and closing are done from the Telescope Control System **tecs** computer. The first time that you do it, you should be accompanied by a CAHA support astronomer. *For observing from the 3.5 m SOR, the telescope must be in REMOTE*; contact a.s.a.p. your support astronomer if REMOTE is off.

How to open

- 1. REMOTE must be on (in green)
- 2. Click on Observe
- 3. Click on Hydraulics (and wait for 2 min until the button stops blinking)
- 4. Check that the top figure in **zeus** is OK
- 5. Click on Drives
- 6. (If there is any red button, instead of green, in the main drives below the telescope picture, contact a.s.a.p. your support astronomer; the telescope control must be restarted)
- 7. Click on Tracking
- 8. Click on Dome/open slit (it opens the top section of the dome only); wait until the slit is completely open (i.e. no "99 <---> 99")
- 9. Click on Dome/auto
- 10. Click on Settings/focus auto
- 11. Click on M1 Cover
- 12. Click on Cas. Cover
- 13. Check that Li.baffle is active

How to close

1. Click on Cas. Cover



- 2. Click on M1 Cover
- 3. Click on Abs. pos./zenith
- 4. Click on Dome/close
- 5. Click on Drives (wait for telescope at zenith)
- 6. Check that the top figure in zeus is OK
- 7. Click on Hydraulics
- 8. Click on idle

Or, alternatively:

- 1. Click on Shutdown
- 2. Click on Hydraulics
- 3. Click on idle

2.4 Getting on-sky data

First of all, the FrontEnd pick-up mirror must be in 'In' position. It must be moved from 'Out' to 'In' position only when the telescope is parked at zenith. Move the mirror to 'In' at the beginning of a run and leave it in that position until the end of it. It is important to move the mirror to 'Out' again at the end of the run (if not, the PMAS observers will be disappointed on the following day).

Besides, for getting on-sky data, *both FrontEnd NIR and VIS fibre mirrors must be* **in A position** (= the science fibre illuminated by the star, the calibration fibre illuminated by the light from the CalUnits).

The procedure of getting data is simple. Always in the ICS GUI **luyten** computer:

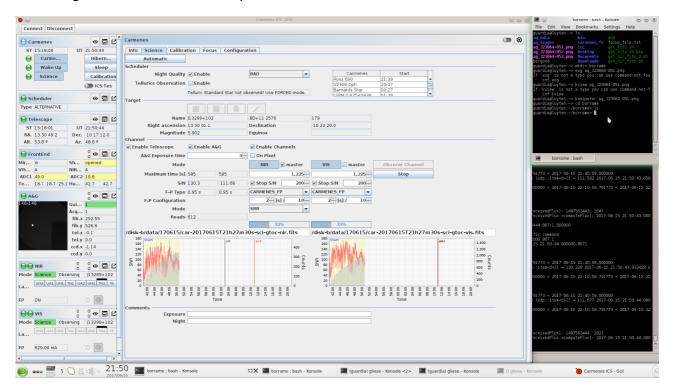
- 1. Select the next target from the Scheduler tab
- 2. Move to the next target from the Telescope tab
- 3. Acquire and guide from the A&G tab
- 4. Take VIS and NIR spectra from the VIS and NIR tabs
- 5. Update the night log in the *redmine.ice.csic.es* wiki "Science survey"

2.5 Carmenes

In Carmenes > Science, tick on the Enable box and select a "Night quality" level:



Excellent, Good, Regular, Poor, Bad, Very bad. This is necessary for the Scheduler. You can also write a comment for the night or the current image, which will be copied to the image headers. To be completed.



2.6 Scheduler

Click on "Select best" before moving to any new target. You should pick up the first target in the list.



Document: MIX008 Issue number: 3.1 Issue date: 09 Oct 2017 Page: 14 of 26

· •		Carmenes ICS - GUI	😸 🔊 🗶 🔳 🕥 borrame : bash - Konsole 🦙
Connect Disconne	ect		File Edit View Bookmarks Settings Help snap-ics_gui-telescope.png
Carmenes	0 🖬 🗹	Scheduler	snap-ics gui-vis.png
			triT F17.txt
ST 15:24:56	UT 21:57:38		guardia@luyten:-/Documents> cd/borrame/ guardia@luyten:~/borrame> ls
Garme	Hibern	Idaa Name Carme Type RA DEC J [mag] Start Integ Observ O Mi Priori Short 142 DS Leo J102 Target 165.66041666 21.966888888 6.522 2457 399.0 200 0 31 true10.10 0	caballero 20170615 01.png
😝 🛛 Wake Up	Sleep	182 HD 119850 1345 Target 206.44 14.88536111 5.181 2457 116.0 200 0 1 true 1 1 0	guardia@luyten:~/borrame> ls caballero 20170615 01.png
Science	Calibration	176 Ross 1020 J1322 Target 200.73316666 24.46355555 8.728 2457 1800.0 200 0 35 true 1212 0	caballero 20170615 02.png
	ICS Tes	Image: Second	guardia@luyten:~/borrame> ksnapshot caballero 0515 03.png
		165 Ross 690 1223 Target 185.74391666 64.03247222 7.937 2457 1472.0 200 0 41 true 10 10 0	ksnapshot: Unexpected argument 'caballero_201
Scheduler	• 🖬 🖒	197 Wolf 1478 [143] Target 21.7.7508333 12.29775 [7.803 2457 1301.0 200 0 1 true]1111 0 258 [B0-04 4157 [1934] Target 29.3.6637499 4584 6.714 2457 477.0 200 0 18 true]8 8 0	_03.png' ksnapshot: Usehelp to get a list of availa
pe ALTERNATIVE		213 V2306 0ph 1630 Target 247.5749166612.66758333 5.95 2457 236.0 200 0 44 true 1 1 0	ommand line options. guardia@luvten:~/borrame> ls
		196 BD-07 3856 11430 Target 217.69312499 + 6.647416666 66.16 2457 436.0 200 0 27 true 8 0	caballero 20170615 01.png
Telescope		218 y8 8 [1.655] Target 253.89316666 j9.39855555 j9.776 2427 [180.0] 200 0 71 true j.212 0 232 Barnards Start 1757 Target 269.442916.06 j.4727777 j.24 2457 182.0.0 200 0 1 true j.010	caballero_20170615_02.png caballero_20170615_03.png
ST 15:24:56	UT 21:57:38	579 HD168442 J1819 Target 274.96183333 1.938611111 7.084 2457 671.0 200 0 1 true 12 12 0	guardiaelüyten:~/borrame> ls
RA. 13 30 49.3	Dec. 101713.0	285 Ross 271 J2211 Target 332.87695833 18.42697222 6.725 2457 482.0 200 0 13 true/8 8 0 466 G 155-042 J1848 Target 282.004125 -14.58188888 8.375 2457 1800.0 200 0 2 true/7 7 0	guardia@lūyten:-/borrake≥ ls caballero_20170615_01.png caballero_20170615_02.png
Alt. 52.8 º	Az. 51 º	400 [5135-042]] 1348 arget 282.004125 -14.38189885 [8.35 2457 1800.0 [200 0] 2 [Tue] / 0 471 [] LSPM [] 254-0 [] 925 Target 291.37912500 96.38694444]] 1.214 [2457] 800.0 [200 0] 13 [Tue] 8 [] 8 0	caballero_20170615_03.png caballero_20170615_04.png
	0 □	11 BD+70 68 10102 Target 15.659791666 71.67811111 6.301 2457 326.0 200 0 35 true 12 12 0	guardia@luyten:~/borrame> []
FrontEnd		262 Wolf 1069 [2026 Target 306.524375 58.57541666 9.029 2457 180.0.0 200 0 30 true 212 0 0 275 65C 02187-0012122 Target 320.5266666	borrame : bash
in	Sh opened	480 G [810 B [2055] Fraret 31.31129166	
A	NIR A	296 HD 216899 J2256 Target 344.14066666 16.55227777 5.36 2457 137.0 200 0 97 true 10 10 0	/91773 < 2017-06-15 22:10:59.791773 < 2017-06-1
C1 49.0	ADC2 19.8	305 BR Psc [2349] Target 357.3069999] 2.996527777 5.827 2457] 210.0 [20] 0 23 true 10.1 0 307 6/91.2 [2355] Target 358.9135416 -61.4425 7.6 2457 1079.0 23 true 10.1 0	
18.7 18.7 25.2	Hu 42.7 42.7	12 BD-61 195 J0102. Harget 15.669708333. 62.345472222. 6.23 2457. 305.0 200 0 24 true1010 0	
A&G	° ● 🗉 Ľ		receivedHousekeeping]: in
6x146	Gui 1		
	Acq 1	End of the Night Calculate Mid Term	receivedFlux]: 1497563857, 215)
	fib.x 292.55		receivedFlux->computeFlux]: 2017-06-15 21:57:3
	fib.y 526.6		858:775:1.000000
	tel.x 0.0		fic command
	tel.y 0.2		000 775 1
	ccd.x 0.0		15 21:57:38.000000,775)
	ccd.y 2.27		
0	0 0		/91773 < 2017-06-15 21:40:59.000000
			::iten <d>[] = 157.461 2017-06-15 21:57:37.932</d>
de Science Obs	erving J13299+102		000000 < 2017-06-15 22:10:59.791773 < 2017-06-
UN3 UA1 UN1	TN1 UA2 UN2 TN2 FF	D D	
ON	0		91773 < 2017-05-15 21:40:59.000000 5 (sdp::item <d>[] = 133.601 2017-06-15 21:57:30</d>
			/91773 < 2017-06-15 22:10:59.791773 < 2017-06-
😝 vis	°°•∎Ľ		191773 < 2017-06-15 22:10:59.791773 < 2017-06-
de Science Obs	erving 13299+102		
	TN1 UA2 UN2 TN2 FF		
	ine one one me 77		<pre>'eceivedFlux]: 1497563858, 216) 'eceivedFlux->computeFlux]: 2017-06-15 21:57:30</pre>
			acertes (0x + comparen (0x) - 201/-05-13 21:57:50
628.00 mA	0		
		7 🎦 Carmanas ICS - GIII ESX 📑 barrama - bash - Konsola 🦉 (guardia) oliasa - Konsola - 25 🛄 (guardia) oliasa - Konsola	

2.7 Telescope

Only for open (non-GTO) time: type the coordinates in format hh mm ss.s ±dd mm ss or hh:mm:ss.s ±dd:mm:ss (see above). Update figure.



Document: MIX008 Issue number: 3.1 Issue date: 09 Oct 2017 Page: 15 of 26

Concerd Disconcel • Concerd	• •		Carmenes ICS - GUI			
• • • • • • • • • • • • • • • • • • •	Connect Disconnect					
• • • • • • • • • • • • • • • • • • •	Tel	lescope				
Nake up Siep Ontroperating Ontroperating Scheduler untersel him 121:00 223:19 ° 223:19 ° 223:19 ° 239:1 ° Update ADCs Scheduler © Controperating 0.0 2000 2000 2000 129:1 ° Update ADCs 0.0 2000 0.0						
st 1200-48 ut 121:00 Night Accession 145:219:35* 223:119* 15 cestion Construction Construction <td< th=""><th> Uni</th><th>iversal Time 01:21:00</th><th></th><th></th><th></th><th></th></td<>	Uni	iversal Time 01:21:00				
Oetination 12º 19° 35° Pactace (Net Net Net Net Net Net Net Net Net Net		ht Ascension 14h 53m 11	s	223.119 9	Set Position	
Tat. Mag Universe Nor Angle 0.0 Focus fum 33.104 0.00 Set Focus Telescope Io Co Focus fum 33.104 0.00 Telescope Io Co Focus fum 33.104 0.00 R. 130.64 Io Co Set Focus Mits. 55.0 Io Co Set Offset Mits. New memod Io Co Set Offset Mits. New memod Io Co Set Offset Mits. No. Set Offset Set Offset No. No. No. Set Offset No. Set Offset Set Offset <		clination 12º 19' 35"	14:52:28:47 +12:23:29:0	12.391 9	✓ Update ADCs	
M Dec Focus (mm) 33.104 0.00 Set Focus 0	🕒 Scheduler 🛛 😔 🖾 Equ	uinox 0.0	2,000			
Predex (mm) 33.104 0.00 Set Focus 0 Trelexcept 0 0 0.00 RA 145 55m A.2 309.3 Offset X (s) 0.00 0 FrontEnd 0 0 0 0 0.00 Nim. n Shu. 0.0ee 0.00 0.00 Parallatic Angle (') 39.38 0.00 0.00 0.00 0.00 Nim. 242.25 Dome egenett 0.0 0.0 0.0 0.0 Nim. 0 0 0 0 0 0 0 0 Nim. 0 0 0	rag anatom	ur Angle 0.0				
I B30-40 UT UZ 100 RA L4h S3m 11 D Cc. 122 197 35* 0.00 Growthad Drow 122 197 35* 0.00 Growthad Growthad Growthad Growthad Mir in Shu lopend Attude (*) 55.6 Mir in Shu lopend Attude (*) 55.6 Acc 2.02 Forst K(s) 0.00 Tex 25 2.5 Hu 70.0 0.00 Mir in Shu 202.55.5 Forst K(s) -39.08 Dome Dome Dome Lower Limit 62.0 Dome Lower Limit 62.0 Color Dome Lower Limit Latitude 7.7.2236 Color Color <th>RA Dec. Foo</th> <th>cus (mm) 33.104</th> <th>0.00</th> <th></th> <th>Set Focus</th> <th></th>	RA Dec. Foo	cus (mm) 33.104	0.00		Set Focus	
Sy 0.00 NA. 1305048 UT 0.00 NA. 1455m 212 Dec. 12219'35' 0.00 Offset X (s) 0.00 Imm. in Shu opened Airbas ADC1 26.2 ADC2 58.5 ADC1 26.2 ADC2 58.5 Forntend Imm. in Shu opened Arbas 1.0 Oracle Forntend Imm. in Shu opened Arbas 1.2125 Parallactic Angle (') 39.08 Ome Dome Lower Limit 62.0 Dome Lower Limit 62.0 Dome segment 0.0 Dome segment 0.0 Ome Lower Limit 42.0 Dome segment 0.0 Dome segment 0.0 Dome segment 0.0 Dome segment 0.0 La						
Alt. 55.6 Az. 309.3 Offset Y (5) 0.00 Image:		c. speed (arcsec s ⁻¹) 0.00				
Image: Since Ubser Market 103 Ss.6 Image: Since Ubser Market 103 Aimuth (') 309.3 Image: Since Ubser Market 103 Aimuth (') 309.3 Image: Since Ubser Market 103 Aimuth (') 309.3 Image: Since Ubser Market 103 Dome Ubser Ubser 103 Aimuth (') Image: Since Ubser Market 103 Dome Ubser Ubser 103 Dome Ubser Ubser 103 Image: Since Ubser Market 103 Dome Ubser Ubser 103 Dome Ubser 103 Image: Since Ubser Market 103 Tack 103 Dome Ubser 103 Image: Since Ubser Market 103 Tack 103 Tack 103 Image: Since Ubser Market 103 Tack 103 Tack 103 Image: Since Ubser Market 103 Tack 103 Tack 103 Image: Since Ubser Market 103 Tack 103 Tack 103 Image: Since Ubser Market 103 Tack 103 Tack 103 Image: Since Ubser Market 103 Tack 103 Tack 103 Image: Since Ubser Market 103 Tack 103 Tack 103 Image: Since Ubser Market 103 Tack 103 Tack 103 Image: Since Ubser Market 103 Tack 103 Tack 103 Image: Since Ubser Market 103 Tack 103 Tack 103 <th></th> <th></th> <th></th> <th></th> <th>Set Offset</th> <th></th>					Set Offset	
FrontEnd Image: Constraint of the second			0.00			
Mir in Shu opened AirMass 1.2125 AOC1 26.2 ADC2 38.5 osition 0.0 Te 25 Hu 70.0 70.9 Tacking 1.0 Image: State of the st	⊖ FrontEnd 0 😔 🖬 🖒 Azi					
VIS A NRA NRA Position 0.0 Te 25 2.5 Hu 70.0 70.9 Position 0.0 Tracking 1.0 Parallatic angle (*) -39.08 One One One One One Dome Upper Limit 62.0 One One Dome Upper Limit 62.0 One One Dome Segment 0.0 One One Obme Segment 0.0 Obme Azimuth 308.7 Obme Segment 0.0 Obme Azimuth 308.7 Unit Lely 0 One Segment 0.0 Uservalory Itelevation 2168.0 Itelevation Limit One One Segment 0.0 Itelevation Observalory Itelevation 2168.0 Itelevation Itelevation 77.8 Rain 2.0 Cloud Senser Itelevation 0.0 Seeing 0.0 Itelevation Temperature ('O' 1.0 Itelevation 216.6 Seeing 0.0 Seeing 0.0 Seeing	Mir in Shu opened	Mass 1.2125				
Tex. 25 25 Hu. 70.0 70.9 Tracking 1.0 ALG Image: Construction of the second of the		sition 0.0				
Akg Image: Construction of the segment Dome Upper Limit 62.0 Marcine Limit Dome Upper Limit 42.0 Dome Lower Limit 42.0 Bibsy 524.35 Bibsy 524.35 Dome asegment 0.0 Dome asegment 0.0 Itely 0.3 Codu 3.14 Dome asegment 0.0 Dome asegment 0.0 Itely 0.3 Codu 3.14 Coduction of the segment 2168.0 2158.0 Itely 0.3 Codu 4.14 2.2 2168.0 2158.0 Itely 0.3 Cody 0.3 Cody 0.3 Cody 0.3 Cody 0.3 Itely 0.4 Dome asegment 2.168.0 2.2 Mode Scence Dose (Limit of the segment of the segmen						
Base Oui 1 Acq 1 Bbx 294.25 Tely. 93 Ccdx 24.35 Tely. 93 Ccdx 1.14 Ccdy 3.41 Dome Upper Limit 62.0 Dome Upper Limit 42.0 Dome segment 0.0 Dome segment 308.7 Image: Dome Active Televation 2006 Dome Active Televation 2006.7 Cody 3.41 Dome Active Televation 2006.7 Itely 0.3 Observatory Elevation 2168.0 Image: Dome Disser (http://www.movement 2006.7 Mult 0 0 0 Image: Dome Disser (http://www.movement 2006.7 2168.0 Image: Dome Disser (http://www.movement 2006.7 216.6 Extinction 0.0 0.0 Image: Disser (http://www.movement 2006.7 1.0 Image: Disser (http://www.movement 2006.7 1.0 Image: Disser (http://www.movement 2006.7 239.0 Image: Disser (http://www.movement 2006.7 3.4	Par Par	rallactic Angle (°) -39,08				
Arcq., 1 Dome Joyer Linit, 42.0 Bb.y. 524.35 Bome Lower Linit, 42.0 Bb.y. 524.35 Dome segment Code Voir Linit, 90.0 Dome segment Code Voir Segment Variables Forsoure (m5) Forsoure (m5) Forsoure (m5) Mode Science Obser [M3524+123 Forsoure (m5) Mode Science Obser [M3524+123 Freesure (m5) Mode Science Obser [M354+123 Freesure (m5) Mind used (m5) 3.4		me			_	
ibb.x 294.25 Dome Lower Limit 42.0 ibb.x 294.35 Dome segment 0.0 icd.x 0.1 Dome azimuth 308.7 icd.x 1.14 Observatory Elevation icd.y 3.41 Littude 37.2236 iong Lat Unip Luz low The Line (mb) 767.8 Rain 2.0 Cloud Sensor icdud Science Disser [L4524:123 Number Vision 0.0 Wode Science Disser [L4524:123 Lu Unip Luz low The Line (mb) 767.8 Rain 2.0 Rain 2.0 Mode Science Disser [L4524:123 Lu Unip Luz low The Line (mb) 767.8 Rain 2.0 Kinction 0.0 Humidhty (%) 80.0 Seeing 0.0 Temperature (*) 1.0 Wind direction 239.0 Wind direction 239.0 Wind speed (m/s) 3.4		me Upper Limit 62.0				
telx 0.0 0.00 telx 0.3 0.00 cdx 1.14 0 Observatory 1000 telx 0 0 0 0 0 0 0 0 0 0 0 0 0 1.a 0 0 <t< th=""><th>fib.x 294.25 Doi</th><th>me Lower Limit 42.0</th><th></th><th></th><th></th><th></th></t<>	fib.x 294.25 Doi	me Lower Limit 42.0				
tely 0.3 Dome azimuth 308.7 cdx 1.14 Observatory Etevation cdy 3.41 Diservatory Etevation classical 0 0 0 0 Mode Science Diservatory Etevation 2168.0 Mode Science Diservatory Etevation 2168.0 Mode Science Diservatory Forsoure (m8) 767.8 Rain 2.0 Cloud Sensor 16.6 Extinction 0.0 Extinction 0.0 Mode Science Diser (14524122) Temperature (*C) Temperature (*C) 1.10 Wind guet (m/s) 3.9 Wind guet (m/s) 3.4 4 Extraction		me segment 0.0				
Image: cody (3.41 Elevation 2168.0 Image: cody (3.41 Elevation 37.2236 Image: cody (3.41 Latitude 37.2236 Image: cody (3.41) Image: cody (3.41) Elevation Image: cody (3.41) Image: cody (3.41) Freestarc (mb) Image: cody (3.41) Image: cody (3.41) Image: cody (3.41) Image: cody (3.41) Image: cody (3.41) Image: cody (3.41) Image: cody (3.41) Image: cody (3.41) Image: cody (3.41)		me azimuth 308.7				
Itilitude 37,2236 Lattitude -2,54625 Mode Science Obser [14524+123 Ia Une juda juda juda juda juda juda juda juda					-	
Mode Science Obser 14524+120 Findment Variables La Unis Unit Unit Unit Unit Pressure (mB) 767.8 Rain 2.0 Cloud Sensor -16.6 Extinction 0.0 Vis 0 0 Extinction 0.0 Extinction 0.0 Mode Science Obser 14524+123 Seeing 0.0 Emperature (*) La Units Units Units Units 9.0 Wind direction 239.0 Wind guest (m/s) 3.4 4.4 Xind speed (m/s) 3.4 Xind speed (m/s) Xind speed (m/s)	Lat					
Mode Science Obset 14524123 Pressure (mB) 767.8 La Unip UAL UNE The UAE UNE THE UAE UNE (mB) 767.8 Rain 2.0 Vis 0 0 Image: Constraint of the UAE UNE UNE UNE UNE UNE UNE UNE UNE UNE UN						
La Vis 0 </th <th>Mode Science Obser J14524+123 Pre</th> <th></th> <th></th> <th></th> <th></th> <th></th>	Mode Science Obser J14524+123 Pre					
VIS 0 0 0 0 Mode Science Obser 14524+123 Seeing 0.0 La Uns Uns Uns Uns 1.0 Wind direction 233.0 Wind direction 3.9 Wind speed (m/s) 3.4	La					
O vis 0 0 □ ∠ Mode Science Obset 14524±323 Seeing 0.0 La Une Ux3 UK1 Th1 Ux3 UK2 Th1 TH1 TH2 FF Finperature (°C) -1.0 Wind direction 239.0 Wind direction 3.9 Wind speed (m/s) 3.4 4						
Mode Science Obser [14524+123] Seeing 0.0 La Uns Ux2 Ux2 Ux2 Ux2 Ux12 Ux2 Ux12 Ux12 Ux12	Curre 0 0 c E (1 uu					
Mode Science Obsert [14524+123] Temperature (°C) -1.0 La Units Unit Unit Unit Unit Unit Init Unit Init Init <t< th=""><th>Sec</th><th></th><th></th><th></th><th></th><th></th></t<>	Sec					
La Wind gust (m/s) 3.9 Wind gust (m/s) 3.4	Mode Science Obser J14524+123					
Wind speed (m/s) 3,4	La Wi					
O Interlocks ● ■ C Wind speed (m/s) 3.4						
	Interlocks	nd speed (m/s) 3.4				

2.8 A&G

Exposure time should be set to 3 s. Exceptionally, you may need to increase (or decrease) the exposure time for faint targets and poor/very poor weather conditions (for bright targets and good/excellent conditions).

A new image should appear automatically in the display. It is saved in the same night directory as the VIS and NIR spectra (*_acg.fits). Targets usually fall approximately on the same position in the field of view, at X =600, Y = 500, approximately. In case of doubt, open the target's finding chart in https://carmenes.caha.es/int/gto/alpha/Jhhmms+ddm_R.png, where Jhhmms+ddm is the target's Carmencita ID.

When you have identified the target, click on its photocentroid with the left mouse button and next on "Start guiding". Under normal circumstances, the parameters "Guiding" and "Acquisition" change from -1 and 0 to 1 and 1 in less than 5 s.

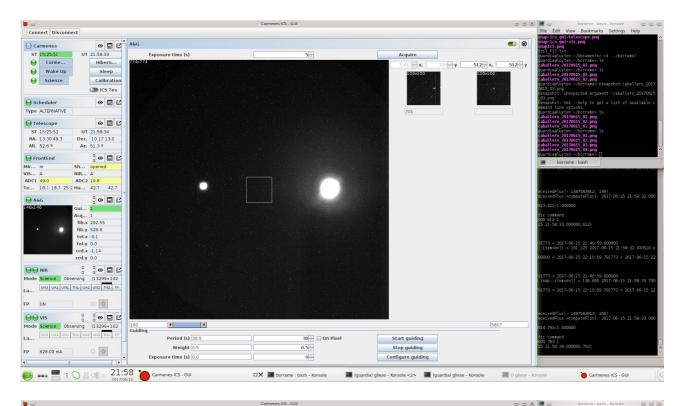
A second light blob at the calibration fibre hole appears periodically in thwe A&G images; it is the Fabry-Pérot light.

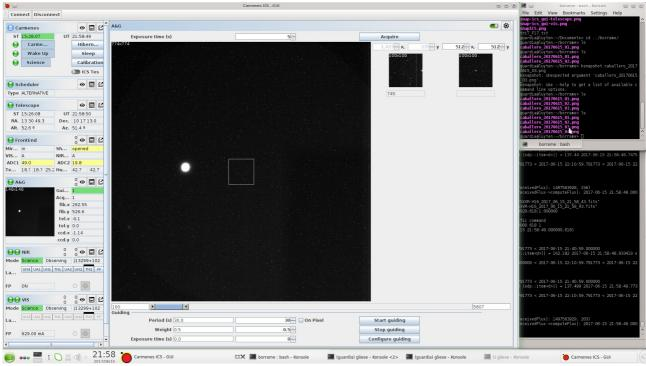


Manuals

Instrument observing manual

Document: MIX008 Issue number: 3.1 Issue date: 09 Oct 2017 Page: 16 of 26







2.9 NIR and VIS

In GTO mode, NIR and VIS channel images are launched simultaneously, but there is typically a delay of the VIS channel with respect to the NIR one after finishing the exposure and reading out the detector (VIS) and combining the frames (NIR). This delay is variable, but is never larger than 10 s. In non-GTO mode, currently NIR and VIS channel images are launched separately from the NIR and VIS tabs.

First of all, check that for every channel:

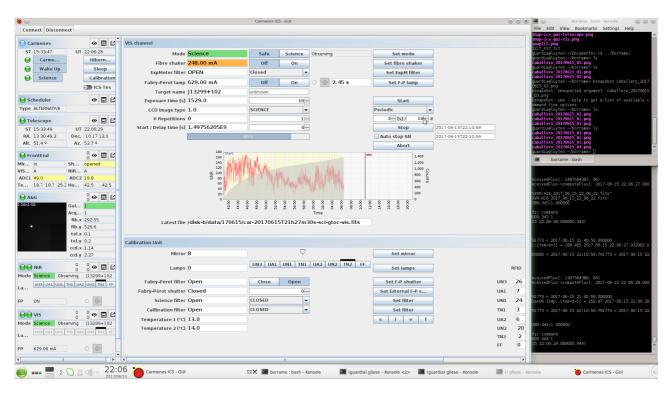
- FrontEnd mirror is in A position (not A+B)
- Fibre shaker is On
- ExpMeter filter is Open [FILTER_D0 in VIS, FILTER_CLEAR in NIR] (it must be **Closed the rest of the time**: with parked telescope, during calibration, while telescope moves if there is full moon...)
- Fabry-Pérot lamp is On
- "Auto F-P" is On.
- CalUnit Fabry-Pérot shutter is Closed (Auto)
- CalUnit science filter is Open
- VIS CalUnit calibration filter is Open.

The **FrontEnd shutter must be closed** at any time (it is open automatically by the system). Fibre shakers are currently off.



Document: MIX008 Issue number: 3.1 Issue date: 09 Oct 2017 Page: 18 of 26





In GTO mode, Target name and Exposure time in NIR and VIS tabs is filled automatically. In non-GTO mode, fill Target name and Exposure time in NIR and VIS tabs. For the moment, Target name in NIR and VIS must be identical.



Below there is an exposure time table useful for poor, regular and good weather conditions and without working scheduler (e.g. some open time proposals). You must adjust slightly the exposure times depending on seeing, extinction, target spectral type... Exposures times will be shorter/longer for excellent/bad weather conditions. You should get around 4000 counts (absolute) on the target spectra near the centre of the VIS CCD. In GTO mode, you should not expose for more than 900 s for M0-2V stars, than 1200 s for M3-4V stars, and than 1800 s for M5V stars and later.

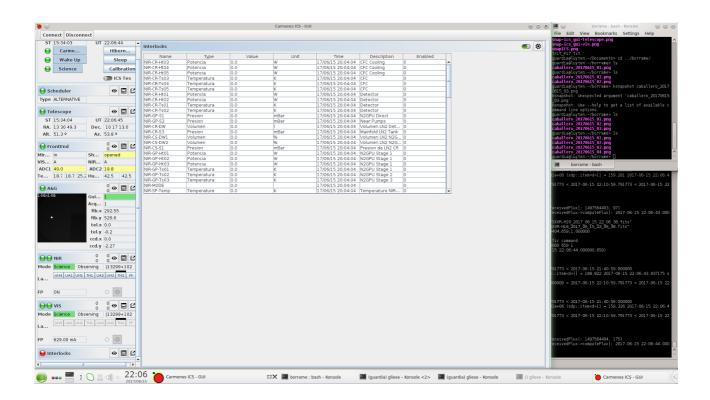
J [mag]	Exposure time [s]
4.0	200-250
5.0	300-400
6.0	450-550
6.5	600-750
7.0	800-900
7.5	1000-1200
8.0	1500-1800

If you have to stop a exposure before the requested time (due to e.g. a sudden increase of the humidity above the maximum limit), you can do it without losing the data. Just click *once* on the Stop button. In the VIS channel, it seems that it is exposing for another 33 s; it is actually being readout. If you click twice on the Stop button, you will loss the data.

2.10 Interlocks

Interlocks alarms with semaphores (green, yellow, red) informs on the status of critical system temperatures and pressures. All semaphores must be green in regular operations. Contact a.s.a.p. your Support Astronomer in case that there is some semaphore yellow or red. Update figure.





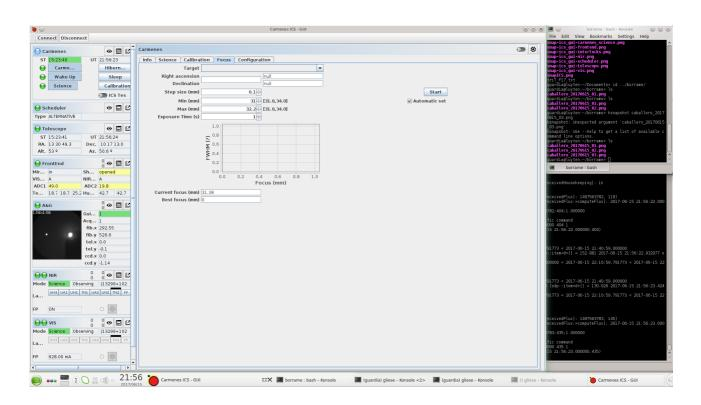
2.11 Focus

If you do not have an idea of the current CARMENES focus, in Carmenes > Focus, set the default values to Step size = 0.2 mm, Min = 31.0 mm, Max = 34 mm, Exposure time = 7 or 8 s. Select a target (or open cluster field) with right ascension similar to the current Local Sidereal Time and declination similar to the Observatory geographic latitude (+37 deg). Click on Start. At the end, check that the best focus value lies between Min and Max and has a physical meaning. You can make a second round with a Step size = 0.1 mm and Min and Max ± 0.3 -0.4 mm.

If you have an idea of the current CARMENES focus, you can skip the AutoFocusRun and identify visually the best focus during guiding. Vary -0.2 mm, -0.1 mm, +0.1 mm and +0.2 mm around the last night best focus. You can change it from the Telescope tab in the GUI or, perhaps more easily, from the FocusPos box in the Settings tab of **tecs** (ask your CAHA astronomer). The focus depends on the temperature of the telescope structure (T7). Until mid-March, the best focus varies between +33.2 mm (T7 < 5°C) and +32.2 (T7 > 10°C). Initial focus of +32.6°C should be a good guess for regular nights (T7 = 5-10°C).



Document: MIX008 Issue number: 3.1 Issue date: 09 Oct 2017 Page: 21 of 26

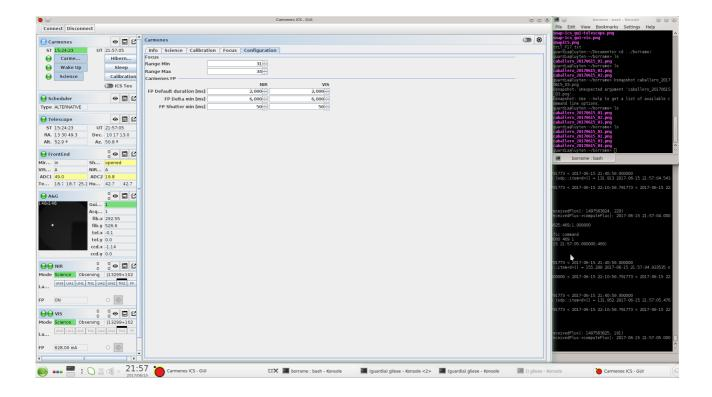


2.12 Configuration

Only for experts: for setting minimum and maximum values of FocusRun and opening times of Fabry-Pérot shutters.




Document: MIX008 Issue number: 3.1 Issue date: 09 Oct 2017 Page: 22 of 26



2.13 Log

You must fill the log in the *redmine.ice.csic.es* wiki "Science survey". For getting the list of VIS and NIR images, follow these steps:

- On lacaille, open two konsoles
- For the VIS channel log, type "logmaker_carm_vis yymmdd" (e.g. 160321 for 21 Mar2016) in one konsole
- For the NIR channel log, type "logmaker_carm_nir yymmdd" (e.g. 160321 for 21 Mar2016) in one konsole
- Copy and paste from the konsoles to the wiki
- Type Ctrl+C when finish the night



2.14 Pipeline

On **kapteyn**, click on "xpipe VIS" and on "xpipe NIR". Select the current night, "nite", if not already (the folder is created just after the first image is generated).

You can see the spectra by clicking on the spectrum name in the raw (central) column. A ds9 opens automatically. Recommended display format is scale = linear + min max and color = grey or bb. You do not need to close it before opening a new spectrum. In the VIS channel, we use the region around the pixel 2200,2200 for measuring the number of counts.

If the pipeline does not run fully automatic, follow these steps on "xpipe":

- When you have the first bias image, click on the xpipe terminal and type Crtl+Alt+p; new fields appear in the bottom left part of the xpipe window
- During the calibration sequence, fill the fields: task = ?, files = [], redtype = [], reclass = [] and click on reduce; after several minutes of intense analysis, xpipe displays "wave re-calibration done"
- After the calibration sequence, fill the fields: task = ?, files =[], redtype = OBJ,FP, reclass = [] and click on reduce

If you are not an expert user of xpipe, just use it for investigating the new spectra.



Document: MIX008 Issue number: 3.1 Issue date: 09 Oct 2017

Page: 24 of 26





Document: MIX008 Issue number: 3.1 Issue date: 09 Oct 2017 Page: 25 of 26

cr:20170615T1Bh38m34scales, Bitzs, Afric cr:20170615T1Bh38m34scales, Bitzs,								_		~				
											🛪 🖂	1	DL 0 <2>	
	File Edit Vie	ew Frame Bin Zoom Scale Color	Region WCS Anal	lysis Help							J132	299+102 car-20170	615T21h40m	59s-sci-gtoc-vis.
	File	car-20170615T21h40m59s-sci-gtoc	-vis B.fits[SPEC]	1										
Image: control in the second of the secon	Object	J13299+102		Y										
Impact Name Notes Satisky this Impact Name Notes Satisky this Impact Name Notes Satisky this Impact Name Notes Satisky this Impact Name Notes Satisky this Impact Name Notes Satisky this Impact Name Notes Satisky this Impact Name Notes Satisky this Impact Name Notes Satisky this Impact Name Notes Satisky this Impact Name Notes Satisky this Impact Name Notes Satisky this Impact Name Notes Satisky this Impact Name Notes Satisky this Impact Name Notes Satisky this Impact Name Notes Satisky this Impact Name Notes Satisky this Impact Name Notes Satisky this Impact Name Notes Satisky this Impact Name Notes Satisky this Impact Name Notes Satisky this Impact Name Notes Satisky this Impact Name Notes Satisky this Impact Name Notes Satisky this Impact Name Notes Satisky this Impact Name Notes Satisky this Impact Name Notes Satisky this Impact Name Notes Satisky this Impact Name Notes Satisky this Impact Name Notes Satisky this Impact Name Notes Satisky this Impact Name Notes Satisky this Impact Name Notes Satisky this Impact Name Notes Satisky this Impact Name Notes Satisky this Impact Name Notes Name Notes Name Notes Name Notes Name Notes Name Notes Name Note	Value													
Note Note Note Statisg: Note If is first fir	1 👝 💿		xpipe -	- CARM NIR			(*) (*) (X)	1 🐌 😡			xpipe - CARM_VIS		000	
markage markage <t< td=""><td></td><td>finn Denvirus Cabbin as Unio</td><td></td><td></td><td></td><td></td><td>000</td><td>File Inst Vie</td><td>v Preview Set</td><td>tings Help</td><td></td><td></td><td></td><td></td></t<>		finn Denvirus Cabbin as Unio					000	File Inst Vie	v Preview Set	tings Help				
abb path abb path abb path b path abb path b path abb path c path abb path <tdc path<="" td=""> abb path</tdc>														
<pre>met met met met met met met met met met</pre>														
<pre>mpm gmm gmm gmm gmm gmm gmm gmm gmm gmm</pre>										IS/red/				
mining 10013 mining 10013 mining 10013 mining mining mining 10013 mining 10013 mining mining mining 10013 <td></td>														
Number								nite 1706	15					
Dial							÷							
Approx 20070051718/27002-calm (rgl & Br) 20070051718/27002-calm (rgl & Br) <td< td=""><td>info [2</td><td>017-06-15 21:13:30] files updated</td><td></td><td></td><td></td><td></td><td></td><td>info [201</td><td>7-06-15 21:05:5</td><td>58] pipestart,</td><td></td><td></td><td></td><td></td></td<>	info [2	017-06-15 21:13:30] files updated						info [201	7-06-15 21:05:5	58] pipestart,				
<pre>cr:0010051TBB377805-cale(c) CPG and c) c=0210051TBB4781B44013-cale(c) FPF i- c=0210051TBB47810-cale(c) FPF i- c=0210051TBB47810</pre>		prod	raw *.	{fits.fits.	red *.fits	-			prod					
<pre>creating of the second se</pre>	car-2017061	L5T18h37m03s-cal-nir_ord_B.fits ca												
arc 201001571813770825-cell of grags. arc 20100157181444012-cell of graps. arc 20100157181440012-cell of graps. arc 2010015718140012-cell of graps. arc 201001571840012-cell of graps. arc 2010015718400012-cell of graps. arc 20100157184000								car-201706157	18h37m01s-cal-	-vis ord A.cc	car-20170615T18h40m17s-cal-vis.fits 'Ha	AL,HAL '	car-20170615T	
<pre>creating content is an analysis of the second of the</pre>	car-2017061	15T18h37m03s-cal-nir ord scal A.sa ca	ar-20170615T18h44	m06s-cal-nir.fits 'FP,F	P '			car-201706157	18h37m01s-cal-	-vis_ord_A.fit	car-20170615T18h41m11s-cal-vis.fits 'U	Ar,UAr '	car-20170615T	
<pre>creating of control contr</pre>								car-201706151	18h37m01s-cal	vis ord A.sa	car-20170615T18h42m37s-cal-vis.fits 'U	Ar.UAr '	car-201706151	
mark 2017000157110015700000000000000000000000	car-2017061	15T18h37m03s-cal-nir ord sca2 A.co ca	ar-20170615T18h45	m51s-cal-nir.fits 'FP,C	OFF '			car-20170615T	18h37m01s-cal-	-vis_ord_B.cc	car-20170615T18h43m20s-cal-vis.fits 'U/	Ar,UAr '	car-20170615T	
<pre>servery constrained with a servery with a serv</pre>	car-2017061	15T18h37m03s-cal-nir ord sca2 A.sa ca	ar-20170615T18h46	m23s-cal-nir.fits 'FP,C	DFF '									
account products in the stands call by Barg Aling account of the stands call by Barg Ali								car-20170615T	18h37m01s-cal-	-vis ord B.sa	car-20170615T18h45m34s-cal-vis.fits 'UI	Ne,UNe '	car-20170615T	1 manufacture and the second sec
<pre>crace_corrections_mark_coinc_mark_mark_coinc_mark_mark_coinc_</pre>	car-2017061	15T18h38m34s-cal-nir blaze A.fits ca	ar-20170615T18h48	m00s-cal-nir.fits 'FP,C	DFF '			car-201706157	18h38m43s-cal	vis blaze A.	car-20170615T18h46m16s-cal-vis.fits 'UI	Ne,UNe '	car-20170615T	
are 2027063571838m345-celver, mmtarting car 2027063571848m345-celver, mmtarting car 2027063571848m345-celver, mmtarting car 2027063571848m35-celver, mmtart														1
car-20170615711838m34-scale_sim_finit_fits car-2017061571185m34-scale_sim_fits car-2017061571185m3								car-20170615T	18h38m43s-cal-	-vis mflat.fits	car-20170615T18h48m31s-cal-vis.fits 'Th	1Ne,ThNe'	car-20170615T	
sar 20270615T18440m35.cel/r (mUWe, Arbo car 20270615T18440m35.cel/r (mUWe, Arbo car 20270615T18440m35.cel/r (mUWe, Arbo car 20270615T18440m35.cel/r (mUWe, Arbo car 20270615T18440m35.cel/r (mUWe, Bro car 20270615T1	car-2017061	L5T18h38m34s-cal-nir_nflat.fits ca	ar-20170615T18h50	m19s-cal-nir.fits 'Sky,	,FP '									
<pre>star 20270615T1B440m354edim, mUME_A Arep conv20006T5T1B440m354edim, mUME_A Conv conv2006T5T1B440m354edim, mUME_B Conv conv2006T5T1B440m354edim, mUME_B Conv2006T5T1B55m3574edim, filt with conv2006T5T1B440m354edim, mUME_B Conv2006T5T1B55m37574edim, filt with conv20070615T1B440m354edim, mUME_B Conv2006T5T1B55m37574edim, filt with conv20070615T1B440m354edim, mUME_B Conv2006T5T1B55m37574edim, filt with conv20070615T1B440m354edim, mUME_B Conv2006T5T1B55m37574edim, filt with conv20070615T1B440m354edim, mUME_B Conv2006TT1B440m354edim, filt with conv20070615T1B440m354edim, mUME_B Conv2006TT1B450m354edim, filt with conv20070615T1B440m354edim, mUME_B Conv20070615T1B450m354edim, filt with conv20070615T1B440m354edim, mUME_B Conv20070615T1B450m354edim, filt with conv20070615T1B440m354edim, mUME_B Conv20005TT1B450m354edim, filt with conv20070615T1B440m354edim, mUME_B Conv20005TT1B450m354edim, filt with conv20070615T1B440m354edim, mUME_B Conv20005TT1B450m354edim, filt with conv20070615T1B440m34edim, mUME_B Conv20005TT1B450m354edim, filt with conv20070615T1B440m34edim, mUME_B Conv20005TT1B450m354edim, filt with conv20070615T1B440m34edim, mUME_B Conv20005TT1B450m354edim, filt with conv20070615T1B440m34edim, mUME_B Conv20005TT1B450m34edim, filt with conv20070615T1B440m34edim, mUME_B Conv20005TT1B450m34edim, filt with conv20070615T1B440m34edim, mUME_B Conv20005TT1B440m34edim, filt with conv20070615TB4450m34e</pre>								car-201706151	18h41m11s-cal	-vis_mUAr_A	car-20170615718h50m39s-cal-vis.fits Th	Ne,ThNe'	car-20170615T	1
<pre>sex 2020063571844cm354ccive_mTMMk8_Bizes_Distributions of the sex 202006357184cm354ccive_mTMMk8_Bizes_Distributions of the sex 202006357184cm354ccive_mTMK8_Bizes_Distributions of the sex 202006357184cm354ccive_mTK8_Bizes_Distributions of the sex 202006357184cm354ccive_mTK8_Bizes_Distributions of the sex 202006357184cm354ccive_mTK8_Bizes_Distributions of the sex 202006357184cm354cm354ccive_mTK8_Bizes_Distributions of the sex 202006357184cm354cm354cci</pre>	car-2017061	15T18h40m33s-cal-nir_mUNe_A_re2D_ca	ar-20170615T19h25	m02s-sci-gtoc-nir.fits	i 'Sky,F			car-20170615T	18h41m11s-cal-	-vis_mUAr_B.	car-20170615T18h51m22s-cal-vis.fits 'Th	nNe,ThNe'	car-20170615T	1
<pre>www.collogistical.exel_months.coll.</pre>	car-2017061	L5T18h40m33s-cal-nir_mUNe_B.fits ca	ar-20170615T19h25	m34s-sci-gtoc-nir.fits	'Sky.F									
far 2017001511843m015-calor (m.P.P. Afts ar 2017001511843m015-calor (m.P.P. Afts ar 2017001511843m015-calor (m.P.P. Afts ar 2017001511845m015-calor (m.P.P. Afts) ar 2017001511845m015-calor (m.P. Afts) ar 2017001511845m015m015m015m015m015m015m015m015m015m01	car-2017061	IST18h40m33s-cal-nir_mUNe_B_re2D_ca	ar-20170615119h26 ar-20170615T19h26	muos-sci-gtoc-nir.fits	i Sky.F			car-20170615T	18h44m51s-cal-	-vis_mUNe_B	car-20170615T18h53m47s-cal-vis.fits 'FF	P,FP '	car-20170615T	1
inclusion		L5T18h43m01s-cal-nir_mFP_A.fits	ar-20170615T19h37	m09s-tst-nir.fits 'dark	k fill			car-201706157	18h48m31s-cal	-vis_mThNe.1	car-20170615T18h54m35s-cal-vis.fits 'FF car-20170615T18h55m23e-cal-vie fite 'FF	P,FP '	car-20170615T	
inc. www.exetal B.p.s jar.20170015120044m33scielgtoc-nif.fts j110: july 2017001512004m33scielgtoc-nif.fts j110: july 201700101000000000000000000000000000000		IST18h43m01s-cal-nir_mFP_B.fits calls calls and calls an	ar-20170615720h30 ar-20170615720h38	m18s-sci-gtoc-nir.fits	; 'setVir ; '1110'			car-20170615T	18h48m31s-cal-	vis mThNe .	car-20170615T18h56m21s-cal-vis.fits 'FF	P,OFF '	car-20170615T	11
tak/? I files returpe/06/FF retures retures and retures and retures and retures and returnes of the resolution of the re														
CDSX/ Implicit Im								Car-201706151	18h48m31s-cal 19h52m11c cal	vic mED fite	car-20170615118h57m57s-cal-vis.tits ***	POPP I	car-201706151	v5.3/xpabin/xpans -e
updet 100 FebOld updet 100 FebOld 000 10 FebOld 1 Progressessed = titlestic error: Floating divide by 0 1 Progress	task ?		reclass 🖉 r	reduce		pipestart	pipeexit	task obj	🚽 files	👻 redu	ice		pipeexit	vs.3/xpabin/xpans -e
1 Programmed are structures constructions of structure constructures of structures o			fit	ts header	e	xit			update		fits header	exi		it] fd=8
<pre>if Program cased artibutic arrer: floating user(id) floating</pre>	X Program cau	used arithmetic error: Floating divide by	0					2017-Jun-15 22:	10:39: Night 1706	315 done!				
ID: As 11b confisce;1781(syme_core) core if find cold "as 11b conf;et245(;cmd_core;g_exaluate) function and_func_end_driver returned error; 1: 0b coh file of directory (LADs 11b confisce;2782(ind_func_const) error evaluating string: (LADs_const returned error; 1b cuch file of directory (LaSs 11b confisce;2782(ind_func_const);exaluate) function and_func_end_driver returned error; 1b cuch file of directory (Lass 11b confisce;2782(ind_func_const);exaluate) function and_func_end_driver returned error; 1b cuch file of directory (Lass 11b confisce;2782(ind_func_const);exaluate) function and_func_end_driverse returned error; 1b cuch file of directory (Lass 11b confisce;2782(ind_func_const);exaluate) function and_func_end_driverse returned error; 1b cuch file of directory (Lass 11b confisce;2782(ind_func_const);exaluate) function and_func_end_driverse returned error; 1b cuch file of directory (Lass 11b confisce;2782(ind_func_const);exaluate) function and_func_end_driverse returned error; 1b cuch file of directory (Lass 11b confisce;2782(ind_func_const);exaluate) function and_func_end_driverse returned error; 1b cuch file of directory (Lass 11b pract;2782(ind_func_const);exaluate) function and func_end error; 1b cuch file of directory (2) (Lass 11b pract;2782(ind_func_const);exaluate) function and func_end error; 1b cuch file of directory (Lass 11b pract;2782(ind_func_const);exaluate) function and func_end error; 1b cuch file of directory (2) (Lass 11b pract;2782(ind_func_const);exaluate) function and func_end error; 1b cuch file of directory (2) (Lass 11b pract;2782(ind_func_const);exaluate) function and func_end error; 1b cuch file of directory (2) (Lass 11b pract;2782(ind_func_const);exaluate) function and func_end error; 1b cuch file of directory (2) (Lass 11b pract;2782(ind_func_end);exaluate) function and func_end error; 1b cuch file of directory (2) (Lass 11b pract;2782(ind_func_end);exaluate) function and func_end error; 1b cuch file of directory (2) (Lass 11b pract;2782(ind_func_end);exaluate	X Program cau X Program cau	2 Program caused arithmetic error: Floating underflow							Executing:qc_cark_vis 1/0615 / grep updat; ssn -1 /noke/pipedev/,ssn/id_giiese guardiakgiiese 1/0615					
r: ho such file or directory Locality is conversel. The conversel.	IIL) ALSA lib confwisc.c;768;(parse_card) cannot find card '0'								m_vis_mflat.cvs					
Als lib confute.cc282(:rdu/bec.const) error realisting string: After.const returned error: No such file or directory (After.const returned e	r: No such file or directory ALSA lib conf.c;4245:(_snd_config_evaluate) Function snd_func_card_driver returned erro								n_vis_waverecal_	ThNe.cvs 1706	15			
If it is consistent:ISS1(ind_iFue_crifter) error evaluating new (a, evaluate) function and_fue_crifter returned error: its such file or directory (a, Sin its constraints) Its cond, cc:Q4q; (and, cond, (a, solid b) function and_fue_crifter returned error: its such file or directory (a, Sin its cond, cc:Q223(ind_icond, cond, cc:Q4q; (and, cond, (b, Sin its cond, cc:Q4q; (and, cond, cc:Q4q; (and, cond, (cc:Q4q; (and, cond, cc:Q4q; (and, cond, cc:Q4q; (and, cond, (cc:Q4q; (and, cond, cc:Q4q; (and, cond, cc:Q4q; (and, cond, (cc:Q4q; (and, cond, cc:Q4q; (and, cond, cc:Q4q; (and, cond, cc:Q4q; (and, cond, (cc:Q4q; (and, cond, cc:Q4q; (and, cond, cc:Q4q; (and, cond, (cc:Q4q; (and, cond, cc:Q4q; (and,		ALSA lib confmisc.c:392:(snd_func_concat) erro	or evaluating strings	S9 lib.conf.ct4246t(and config.	aualuata)	function m	gliese: getting	extracted data f	From lalande.	nite: 170615			
List 110 contaits.clinit(http://etro) Proc Adjuiling 1988 (As) 11b conf;ct(246):(nd_conf) is_evaluate) function and_func_refer returned error: is use file or directory files ib conf;ct(256):(nd_conf)s_expend) Evaluate error: is use file or directory files ib conf;ct(256):(nd_conf)s_expend) Evaluate error: is use file files (b) conf,ct(256):(nd_conf)s_expend) Evaluate error: is use files (b) conf, file or directory (c) reteriors: is the interval error is use files (b) conf, file or directory (c) reteriors: is the interval error is use files (b) conf, file or directory (c) reteriors: is the interval error is use files (b) conf, file or directory (c) reteriors: is the interval error is use files (b) conf, file or directory (c) reteriors: is the interval error is use files (b) conf, file or directory (c) reteriors: is the interval error is use files (b) conf, file or directory (c) reteriors: is the interval error is use files (b) conf, file or directory (c) reteriors: is the interval error is use files (b) conf, file or directory (c) reteriors: is the interval error is the int	d_func_concat	returned error: No such file or directo	ry											bin/xpipe
Signedhales function md_func_refer returned error: No such file of directory RLSB lib conf.ctd?dSis(ind_config.espand) Evaluate error: No such file of referetory RLSB lib pon.ct2222(ind_pon_eperupopdate) Uknown POI systefrait poi of OREOU. [] Signed error: No such file of referetory RLSB lib pon.ct2222(ind_pon_eperupopdate) Uknown POI systefrait [] Signed error: No such file of referetory RLSB lib pon.ct2222(ind_pon_eperupopdate) Uknown POI systefrait [] Signed error: No such file of referetory RLSB lib pon.ct2222(ind_pon_eperupopdate) Uknown POI systefrait [] Signed error: No such file of [] Sig			HLSA lib confwisc.c	:1201:(snd_Func_refer	y error evaluating name ALSA lib c	onf.c:4246	i:(_snd_conf	sent 8 bytes r	ceived 12 bytes	40.00 bytes/	sec			
RLSB lib pol.c12225(ind_jou_ceer_noposite) Uknown POI systefrait Image: Form of the systefrait Image: Form of the systefrait Image: Form of the systefrait Image: Form of the systefrait Image: Form of the systefrait Image: Form of the systefrait Image: Form of the systefrait Image: Form of the systefrait Image: Form of the systefrait Image: Form of the systefrait Image: Form of the systefrait Image: Form of the systefrait Image: Form of the systefrait Image: Form of the systefrait Image: Form of the systefrait Image: Form of the systefrait Image: Form of the systefrait Image: Form of the systefrait Image: Form of the systefrait Image: Form of the systefrait Image: Form of the systefrait Image: Form of the systefrait Image: Form of the systefrait Image: Form of the systefrait Image: Form of the systefrait Image: Form of the systefrait Image: Form of the systefrait Image: Form of the systefrait Image: Form of the systefrait Image: Form of the systefrait Image: Form of the systefrait Image: Form of the systefrait Image: Form of the systefrait Image: Form of the systefrait Image: Form of the systefrait Image: Form of the systefrait Image: Form of the systefrait Image: Form of the systefrait Ima	ig_evaluate)	function snd_func_refer returned error:	No such file or direc	story	179Er (and confile another) European	annant H-	such file c	rsync: link_sta	: */disk-b/data/0	ARM_NIR/red/1	70615" failed: No such file or directory (2)		067ee82cd8412a7279c3
Image: Source of the state of the					nicoritorio_comitg_expand) cvaluate :	er r.ot.: 40	006/1 T118 0	rsync error: so	we files/attrs we	are not transf	erred (see previous errors) (code 23) at a	ain.c(1530) [Receiver=3.0.9]		print-pid 5print-
Dilative 2442.1 3 hutpets 2442.1 3 hutpets 2442.1 1 hutpets 2442.1 hutpets 1 <	AL:	.SA lib pcm.c;2223;(snd_pcm_open_noupdate) Unknown PCM sysdefa	ault []					2:10:42] 7 waiti	ina for new fi	les			
1 1 PR024 0 <td></td> <td></td> <td></td> <td></td> <td>THE PARTY AND A DECKNOLOGICAL STREET</td> <td>17010</td> <td></td> <td></td> <td></td> <td></td> <td>pipedev 39482 1 0 May29 ?</td> <td>00:00:00 /usr/lib/</td> <td>gvfs/gvfsd</td> <td>-</td>					THE PARTY AND A DECKNOLOGICAL STREET	17010					pipedev 39482 1 0 May29 ?	00:00:00 /usr/lib/	gvfs/gvfsd	-
					A REAL PROPERTY OF A READ PROPERTY OF A REAL PROPER						fs 1 6 Hay29 ?			
Dipeder 41368 33358 g 2.1:08 pts/6 00:00:00 greg - c.2:00 ptpeder 41368 33358 g 2.3:05 ktdsnitts: kdd4 ftveisnitt							100000			111111	pipedev 39578 1 0 May29 ?	00:00:02 /usr/lib/		
pipedev 44191 1 0 Jun12 7 00:00:03 kdeinit4: kded4 [kdeinit]									******	1.000	pipedev 41485 13839 6 21:08 pts/ pipedev 41486 13839 0 21:08 pts/	/6 00:00:00 ps -ef /6 00:00:00 grepco	lor=auto pipeden	
piperevgistationer>> ps -ef grep pipedev_											pipedev 44191 1 8 Jun12 ?	00:00:03 kdeinit4:	kded4 [kdeinit	
											pipedeveralande:~> ps -er grep p	prhegeal		
19 36 68 132 262 519 1030 2062 4104 🗷 (pipedev) lalande 🔳 obs35 : bash					19 36 68	13	2 262	519 1	030 2062	4104	(pipedev) lalande	obs35 : bash		
						15							W M	
😜 🚥 🎬 🕸 🗄 💥 IDL 0 <2> 🛛 🕺 IDL 0 <2> 👋 IDL 0 🔧 🦉 D59 🖉 (pipedw/ lalande = Koncele 😜 openSUSE 🌘 Wish 🏠 🛞 40 💉	9 • • • 🖷	🔮 📓 🎢 IDL 0 <2>	K IDL 0		🔨 Ds9		(piped)	ev) lalande – Konso	ile 😔 ope	INSUSE	👳 Wish		\$2.8	🕼 🕺 - 10:24 PM

2.15 At the end of the night

After having closed the telescope and dome and turned off the hydraulics:

In the ICS GUI luyten computer:

- Turn off all lamps and fibre shakers
- Close all shutters and filter wheels, especially the ExpMeter filters
- Put the CalUnits mirror in parking position (TN2)
- You can put both NIR and VIS detectors in 'Safe' mode (but remember to put them in 'Science' mode before starting collecting data on the following day). This step is not necessary during the long Winter nights
- The four items above are shortened by clicking on the **Sleep** button

If CARMENES will not be used on the following days:

- Close the ICS GUI window
- Close the ICS konsole
- Close the Scheduler konsole



In one of the auxiliary CAHA computers:

• Fill the Night report (ask for guidance to the support astronomer on the first day)

In the 3.5 m SOR:

- Turn off all monitors
- Leave the room as it was when you arrived (pieces of paper, plastic glasses...)
- Take your coat
- Turn all lights off

Tell the Technical Astronomer that you are leaving, drive carefully and sleep tight.